

GJP275-LS

Serkins



GENERATING SETS









Service	9	itandby	Prime
Power	kVA	275	250
Power	kW	220	200
Rated Speed	r.p.m		1500
Standart Voltage	V		400/230
Rated At Power Factor	Cos Phi		0,8

GUCBIR Company with quality certification ISO 9001:2015, ISO 10002:2014, ISO 14001:2015, OHSAS 18001:2007, TS ISO IEC 25051:2015,

GUCBIR gensets are compliant with CE mark which includes the following directives:

- 2006/42/EC Machinery safety.
- 2014/30/EU Electromagnetic compatibility.
- 2014/35/EU Electrical equipment designed for use within certain voltage limits
- 2000/14/EC Sound Power level. Noise emissions outdoor equipment. (amended by 2005/88/EC)
- EN 12100:2010, TS EN 60201-1, EN 55011, EN 61000-6-4, EN 61000-4-11, EN 61000-4-8, EN 610000-4-5, EN 610000-4-2, EN 610000-4-2, EN 12601, TS ISO 8528-1-12























SPECIFICATIONS



Engine



Alternator

Engine		Specifications
Standby Power/Prime Power	kWm	238,2 / 217,2
Manufacturer		Perkins
Model		1206A-E70TTAG3
Engine Type		4 Stroke - Diesel
Injection Type		Direct Injection
Aspiration Type		Turbo Charge ACC
Number of cylinder		6
Bore and Stroke	mm	105x135
Displacement	L	7,01
Cooling System		Water Cooling
Hecting Power	Watt	2000W
Fuel Consumption 50% PRP	l/h	28,1
Fuel Consumption 75% PRP	l/h	41,5
Fuel Consumption 100 % PRP	l/ h	56,9
Fuel Consumption Standby	l/h	64,5
Oil fuel consumption ratio	%fuel	≤0.1%
Total oil capacity including tubes, fil	ters <u></u>	13-16
Total coolant capacity	L	25
Governor	Туре	Electronic
Electric system voltage(V)	V	12

Alternator		Specifications
Manufacturer		Leroy Somer
Model		TAL-A46-D
Output Voltage	V	230/400
Frequency	HZ	50
Automatic Voltage Regulation	±%	1
Alternator Standby Power	kVA	275
Alternator Continuous Power	kVA	250
Power Factor	Cosq	0,8
Number of Wires		12
Winding		2/3
Protection Class		IP23 / H
Excition System		Self Excited
AVR Model		R250
Performance - PF 0,8 / %100 Load	%	90,9

Prime Power (PRP):

According to ISO 8528-1:2005, Prime power is the maximum power which a generating set is capable of delivering continuously whilst supplying a variable electrical load when operated for an unlimited number of hours per year under the agreed operating conditions with the maintenance intervals and procedures being carried out as prescribed by the manufacturer. The permissible average power output (Ppp) over 24 h of operation shall not exceed 70 % of the PRP.

Emergency Standby Power (ESP):

According to ISO 8528-1:2005, Emergency standby power is the maximum power available during a variable electrical power sequence, under the stated operating conditions, for which a generating set is capable of delivering in the event of a utility power outage or under test conditions for up to 200 h of operation per year with the maintenance intervals and procedures being carried out as prescribed by the manufacturers. The permissible average power output over 24 h of operation shall not exceed 70 % of the ESP.

Note: All data based on operation to ISO 3046/1, BS 5514 and DIN 6271 standard reference conditions

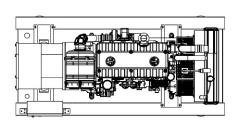


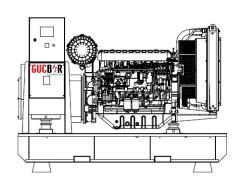



Perkins

INDUSTRIAL RANG

DIMENSIONS



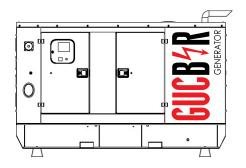


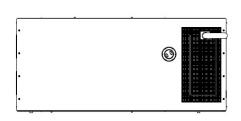


OPEN SET

LxWxH	mm	2800x1250x1800
Weight	kg	2165
Fuel Tank	lt	- 550







CANOPIED

LxWxH	mm	3500x1250x2240
Weight	kg	2895
Fuel Tank	lt	- 550

Sound Proof Canopy

- Special design for minimizing acoustic level.
- Galvanized steel construction further protected by polyester powder coat paint.
- Black finish stainless steel locks and hinges.
- Control panel viewing window in a lockable access door.
- Emergency stop push button (red) mounted on enclosure exterior.
- Lifting, drag and jacking points on base frame.
- Radiator fill via removable, flush mounted rain cap fitted with compression seal.
- Acoustic insulation with moisture-repellent and non-flammable material



GUCBIR JENERATOR SAN. TIC. LTD. ŞTİ.



GJP275-LS

SPerkins

CONTROL UNIT





Control Unit

GB500 - DATAKOM

ATS unit with uninterrupted transfer	Internet Central Monitoring	
AMF unit with uninterrupted transfer	SMS / E-mail message sending	
Remote / Manuel start controller	Flexible with plug-in modules	
Engine controller	Free PC software: Rainbow Plus	
GSM-GPRS-GPS-Ethernet Port	Modbus RTU	
8 configurable digital inputs		

ATS PANEL

GUCBIR automatic transfer switches are reliable, rugged, versatile, and compact assemblies for transferring essential loads and electrical distribution systems from one power source to another.GUCBIR's contactor based transfer switch is rated 40-3600A and can be supplied in separate enclosures for standalone applications or can be supplied as an integral component Contactors inside the ATS panels are well known and internationally recognized brands such as ABB, SIEMENS, SCHNEIDER, GE, LS, HYUNDAI, TELERGON, SOCOMEC and ANDELI.















OPTIONAL EQUIPMENTS

Some Optional Equipments that GUCBIR provides with Generator Sets;

- Medium voltage alternator,
- Remote radiator applications,
- Automatic fuel filling system,
- Fuel tank, oil pan, dashboard, alternator, coil heaters,
- Alternator with double AVR and PMG,
- Synchronization systems, The generator output breaker,
- Grid-generator transfer switches,
- Accordance with the specific volume of demand-insulated cabins,
- Seismic solutions,
- Trailer,
- · Remote monitoring.
- SMPS 12/24V 10A

Control Panel

- DeepSea 7320
- Datakom D700/D300/D309/D200
- ComAp AMF9
- ComAp AMF25



